Registering for Your Option



Session Objectives

- To outline the basis for selecting an option
- To review the process for registering for your option
- To clarify the various program options and alternatives available in Years 3 and 4
- To briefly outline the resources which may help you to choose an option

Sauder Website where you can find presentation:

myBCom > Courses, Money & Enrolment > Options > Registering for your option

What is an Option?



- A BCom option is a specialization in a subject area of business made up of a total of 12 to 15 credits – it is not considered a major
- Students begin their option in Year 3 of the program
- Select an option that best suits your interests and goals
- Students in the Combined Major in Business and Computer Science (BUCS) program do not choose an option because they are already in a combined major

How important is your option?

"In looking at today's business environment, there is a common thread that runs throughout multiple industries: an individual's ability to earn a degree often far outweighs what he or she majored in while at school."

Markowitz, Troy. (2017, Sep 26). "Constructing The Bridge Between College Majors And The Workforce."

https://www.forbes.com/sites/troymarkowitz/2017/09/26/constructing-the-bridge-between-college-majors-and-the-workforce/#4feaca5a5d82. Accessed October 2018.

Options



Choose from ten options

- Accounting
- Business Technology Management
- Entrepreneurship
- Finance
- General Business Management
- ➤ Global Supply Chain and Logistics Management Admission by application only Due on December 6, 2019
- Operations and Logistics
- Organizational Behaviour and Human Resources Management
- Marketing
- Real Estate

International Business (IB)*
*IB is done together with one of the options above

GPA Cutoffs for Options



Sessional Average required in 2019W to start option in 2020W

Accounting

68%


Finance

75%

All other options

No cutoff

Year 2 Courses Required to Start an Option



Option	Year 1/2 courses needed
Accounting	C290, C291, C293, C294, C295
Business Technology Management	C205
Finance	C298
General Business Management	Depends on analysis courses selected
Global Supply Chain and Logistics Management	C290, C291; C204
Organizational Behaviour and Human Resources	C292; C203
Marketing	C293, C295, C296
Real Estate	C295, C298
Operations and Logistics	C290, C291, C296; C204

Year 2 Prerequisites Required prior to 2020W Term 1

Competitive Options	Prerequisites required to be completed by 2020 Winter Session Term 1
Accounting	C290, C291, C293, C294, C295
Finance	C298

Promotion from Year 2 to Year 3

- successful completion of 48 credits including all Year 1 requirements
- successful completion of at least four of COMM 203, COMM 204, COMM 205, COMM 293, COMM 294, COMM 295, COMM 296, COMM 298
- overall sessional average of ≥60% on all courses attempted (required for continuation in the program)

When and How Do I Register for My Option?

- Early June Check your registration date and time on the Student Service Centre
- Year 3 registration Starts the last week of June and remains open until second week of September for Term 1 courses



On your registration date and time:

- 1. Choose an option/specialization
- 2. Register in the required option courses
- 3. Register in required Commerce core courses
- 4. Register for electives

Registering for Courses

On your registration date and time

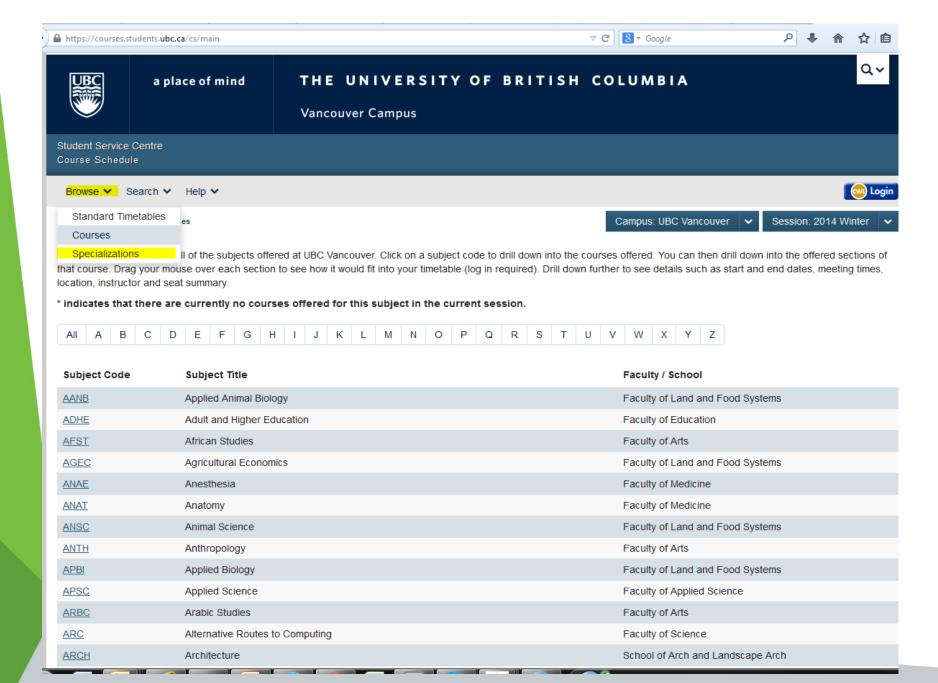


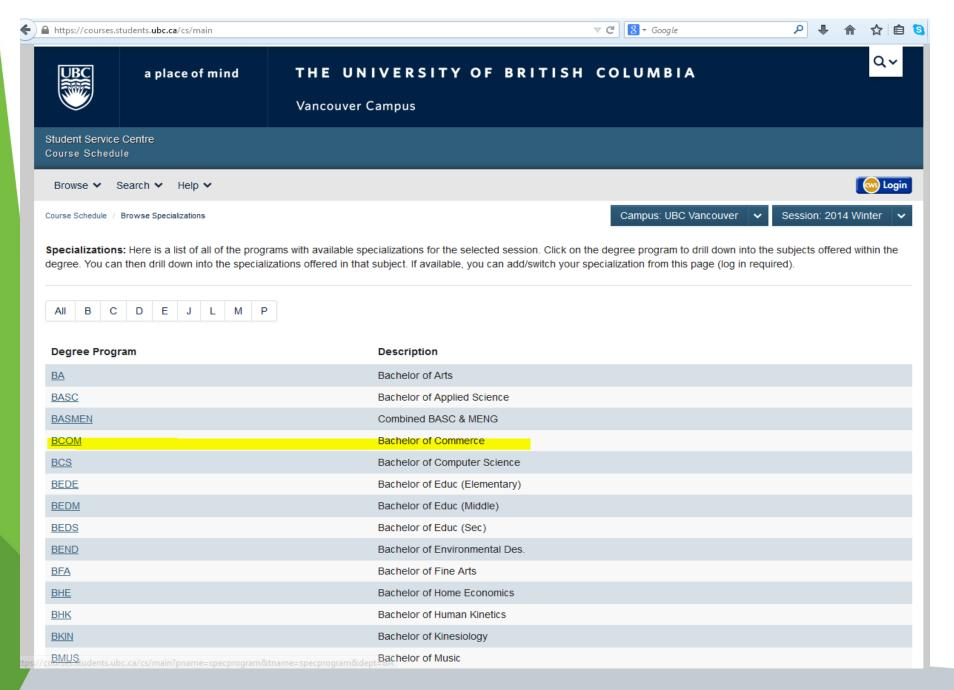
- On SSC click on specialization and then "ADD SPEC".
- 2) Register in the required Year 3 option coursese.g. For Accounting --

COMM 353 – Financial Accounting

COMM 354 – Cost Accounting

- You must be registered in two option courses to be officially in an option. Before starting the option you will need to have the prerequisites for the option courses completed.
- To be promoted from Year 3 to Year 4 you need to have two option courses completed.





Vancouver | Kelowna, BC Canada Contact Us

REAL



Real Estate

Option Waitlist



- 1. If you don't meet the cutoff for your first option choice (ACCT or FINC), register in the courses for your second option choice.
- 2. If you are within 3% of the cutoff average for your first option choice, you can add yourself to the Option Waitlist by mid July.
- 3. The Option Waitlist opens at the beginning of July. The link to the option waitlist can be found on the myBCom Sauder website under "Options."

Option Waitlist (Continued)



Option admission from the waitlist will be reviewed in mid July. Factors considered are:

- Year 2 Winter Session average
- Average in Comm 29X courses taken in Years 1 and 2 and course prereqs for the option
- Space availability in option courses



If there is space to add you to your first choice, the UGO will notify you via email. You will be switched into your first option choice and added to the available seats in the required option courses.

Program Alternatives in Years 3 and 4





Co-op program



Double option



International Business



A minor in a subject area outside of Commerce (e.g. Arts or Science)



Exchange and/or Study Abroad



Concentrations

- Sustainability
- Business Analytics (New in 2019W)
- Law (New in 2019W)

Co-op. Beyond Work Experience.

Co-op is a personal and professional development program that integrates classroom learning with a minimum of 3 four-month paid work terms



- All programs require a minimum academic average of 72% based on all post-secondary courses.
- Students can apply in 2nd year or 3rd year. If a student is not accepted in 2nd year, they can apply again in 3rd year.
- Application deadline is in September.
- The first work term is typically in the summer or fall following acceptance into the program. Students are required to participate in pre-employment workshops and conferences.
- Review Co-op Information on the <u>MyBCom Website</u> and attend an information session in late August or early September (posted under the "Workshops" section of COOL).

Benefits of doing Co-op

Being accepted into this competitive program will benefit you in many ways, including:

- Collaborating with the same Co-op Career Manager throughout your Co-op experience so you can form a long-term relationship with the same person who is passionate about helping you succeed.
- Graduating with 12 months of work experience which will help you with your post-graduation job.
- Gaining access to a pool of exclusive job opportunities.
- Having access to networking and professional development opportunities.
- Developing career competencies valued by employers and receiving guidance from the professionals you work with

Double Options



You can register in one option only (other than the IB option).

You can complete courses in another option during your third and fourth year and count them as your electives.

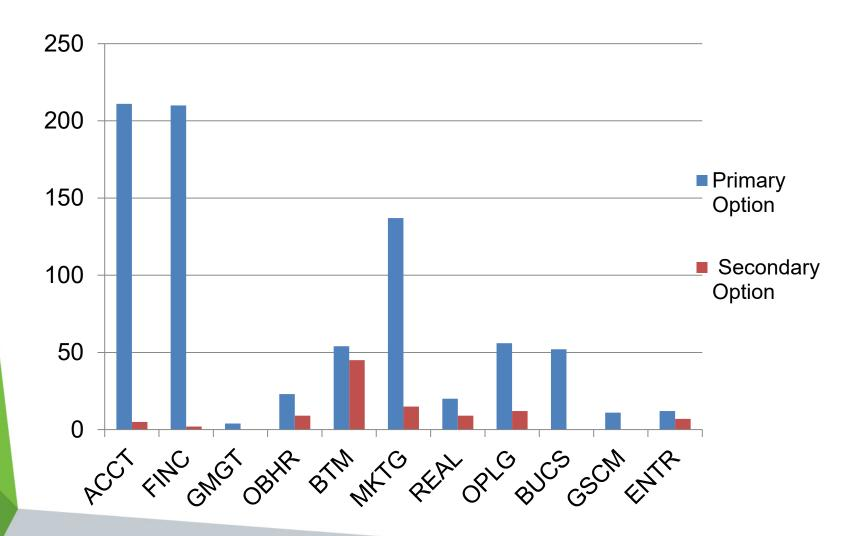
If by graduation, you have completed requirements for two options, you can request the UGO to record both options on your transcript.

More on Double Options

May 2019 GRADS	Total
Primary Option	791
Secondary Option	104
% with Double Option	13.1%

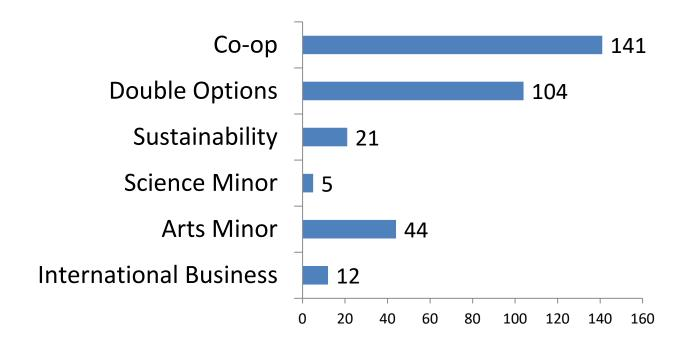
- Seat availability in option courses is limited for students not in that option.
- Option Courses which typically have space for non-option students:
 - BTM, MKTG, OBHR, REAL, ENTR and OPLG courses have some space
 - ACCT courses have limited space
 - FINC has limited space in some option courses such as C370, C371 and maybe C374
 - Access to option courses for non-option students is sometimes only available starting in fourth year
- You may need to stay an extra term or year in order to complete all the courses for a second option

May 2019 Grads by Option



May 2019 Grads

Number of May 2019 Grads who completed Co-op, a Minor, Double option, Concentration, International Business



FAQs



- Can I complete a double option and also do the International Business option or a minor?
- How do I choose my option if I'm going away on exchange in my third year?

Choosing an Option



More information about choosing an option

- Business Career Centre (BCC)
- Upcoming info sessions run through the BCC and UGO
- Undergraduate Office (UGO)
- Third and fourth year BCom students
- Option Clubs
- Family and friends















Meet your: BCom Careers Team

- Provides 1:1 career coaching to support you further in your career journey
- Hosts drop-in from 12-2PM in CPA hall for your quick career questions
- Runs Mentorship, Workshops and Specialty Programs to enhance your knowledge
- Connects you with the business community

Let us help you make the most of your time on campus!

Here to help!

Career Peer Advisors are senior students trained by the Business Career Centre to help you with your career journey.

They've been in your shoes

Get advice from peers based on their own personal experiences as students in the labour market.

Get a unique perspective

Each peer has varying option choices, campus involvement and work experiences.

Book now on COOL



Options Night







Tuesday November 12th, 2019 5:30pm-8:30pm Henry Angus Building **Register on COOL**

Not sure which option to choose?

Features:
Alumni
Senior Students
Faculty
Option-specifc clubs
Co-op
and more!

Ask your questions in an informal setting and make an informed decision about your option

Career Research and Next Steps

mybcom.sauder.ubc.ca/chooseoption



Flowcharts | Option resources | Student Testimonials

More questions about connecting your BCom Option to your career?

Schedule a career coaching appointment with the Career Centre:

- •Find out where your BCom options can take you
- Decision-making support to help make a confident, informed option choice
- Suggestions of people to talk to

Book your next appointment on COOL!

UGO Contact Information

Undergraduate Office Mon – Fri 8:30am to 4:30pm (except on Wednesdays when we are open until 3:30pm) in HA 165

Drop in advising Mon – Fri 10:00am to 11:30am

1:30pm to 3:00pm

Appointments Mon – Fri 12:00pm to 1:30pm

Call us to schedule

Email your questions to bcomquestions@sauder.ubc.ca

Call us at 604.822.8333

- Sauder Website: <u>mybcom.sauder.ubc.ca</u>
- Presentation: myBCom > Courses, Money & Enrolment > Options > Registering for your option